SJS Enterprises Limited Q2 & H1FY24 EARNINGS PRESENTATION



SJS | Disclaimer



Certain statements made in this presentation relating to the Company's objectives, projections, outlook, expectations, estimates, among others may constitute 'forward-looking statements' within the meaning of applicable laws and regulations. Actual results may differ from such expectations, projections etc., whether express or implied. These forward-looking statements are based on various assumptions, expectations and other factors which are not limited to, risk and uncertainties regarding fluctuations in earnings, competitive intensity, pricing environment in the market, economic conditions affecting demand and supply, change in input costs, ability to maintain and manage key customer relationships and supply chain sources, new or changed priorities of trade, significant changes in political stability in India and globally, government regulations and taxation, climatic conditions, natural calamity, commodity price fluctuations, currency rate fluctuations, litigation among others over which the Company does not have any direct control. These factors may affect our ability to successfully implement our business strategy. The company cannot, therefore, guarantee that the 'forward-looking' statements made herein shall be realized. The Company, may alter, amend, modify or make necessary corrective changes in any manner to any such forward looking statement contained herein or make written or oral forward-looking statements as may be required from time to time on the basis of subsequent developments and events





KAJOSEPH Managing Director

- Founded the company in 1987
- More than 34 years of experience in aesthetics printing business
- Post graduate diploma in business administration from the St. Joseph's College of Business Administration, Bangalore; B.Sc from Bangalore University



SANJAY THAPAR CEO & Executive Director

- Over 30 years of experience in the automotive industry
- Previously worked with Ashok Minda Group, Minda Valeo Security Systems, Minda HUF Limited, Tata Engineering and Locomotive Company Limited (now known as Tata Motors Limited)
- Bachelor's degree in science (mechanical engineering) from the Delhi College of Engineering



MAHENDRA NAREDI Chief Financial Officer

- 20+ years of experience in financial management, key accounting & financial analysis, FP&A, fundraising, M&As, legal & compliances, and strategy.
- Previously worked in Minda Corporation, Wipro & GE
- Bachelor's degree in Law & Commerce from Rajasthan University, Chartered **Accountant and Company** Secretary from ICAI and ICSI




DEVANSHI DHRUVA Head-Investor Relations

- Previously worked with Westlife **Development Limited** (McDonald's India) and Piramal **Enterprises Limited managing** Investor Relations. Earlier worked as Equity Research **Analyst with Dolat Capital** Markets Pvt. Ltd.
- PGDM Finance from K J Somaiya Institute; M.Com & B.Com (Accounting & Finance) from University of Mumbai

SJS | Premium aesthetics products manufacturer



Overview



Established market leader in an attractive business segment

Operates in the high value-add aesthetics market across multiple consumer-oriented end industries; increased focus on aesthetics and premium content creating opportunity throughout the component supply chain: SJS well-positioned to capitalize on the trends

Differentiated, comprehensive product portfolio

Leading edge technologies and a wide product suite including decals, appliques/dials, overlays, logos/3D lux, aluminium badges, in-mold decoratives (IMD), optical plastics and lens mask covers for diverse applications

Legacy of technology and innovation: in-house design / development

Strong in-house design and engineering capabilities and innovation track record across products, technologies and materials; history of new product development and successful commercialization supported by a dedicated R&D team

Long-standing core customer base consisting of leading OEMs

Partner, co-creator and supplier of choice to several leading OEMs in the automotive and consumer durables industry; dominant share of business in India and focused strategy to increase global presence

Well-invested, lean operations designed to support multi-fold revenue

New state-of-the-art manufacturing facility at SJS commissioned in 2018 to support future growth



Market leadership in India for Aesthetic **Products**





Demonstrated product portfolio expansion





Design-backed new product development





Entrenched customer relationships Q2 & H1FY24 Business & Financial Highlights

SJS | Q2FY24 Highlights





• SJS automotive business (2W+PV) grew at 25.2% YoY, compared to (0.3%) YoY degrowth in auto industry production volumes during the quarter



• Total Revenue at Rs 1,631.8 mn, 39.5% YoY growth, primarily on back of WPI addition



- Cash & Cash equivalent stands at Rs 238.5 Mn as on 30th Sep'23
- Net Debt at Rs 599.4 Mn on account of WPI acquisition



• Added **Lear Corporation** and other ODMs like Neolync, GDN Enterprises and Foxconn Technologies as new customers to supply to **telecom segment**



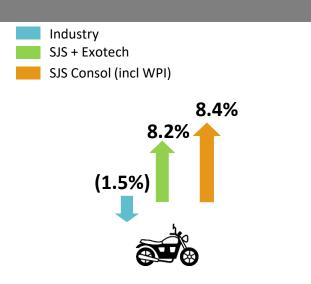
Mr. K. A Joseph won the SPAI FESPA1 - Lifetime Achievement Award, sponsored by Fujifilm Sericol India 2023

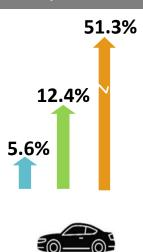
July'23 - SJS completed acquisition of 90.1% stake in Walter Pack India (WPI) for a consideration of Rs 2,393 Mn

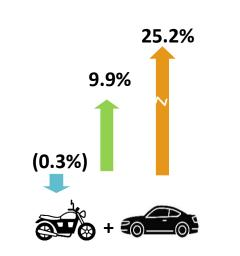
SJS | Outperforming the Industry Growth for 16th consecutive quarter

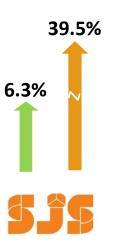




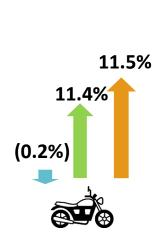


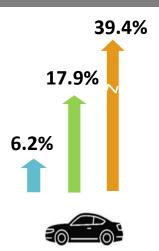


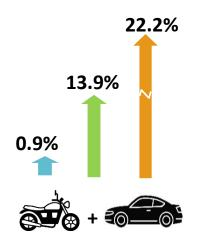




H1FY24 - Industry Production Volume¹ v/s SJS YoY Sales²









SJS | Q2FY24 Business Highlights



Strong growth story continues...

Growing Mega Accounts















GEBERIT



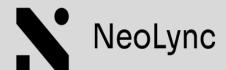


- Key Business Projects Won

Adding New Customers



(Chrome plated bezel)



GDN Enterprises of Optiemus Group

(Neolync, GDN Enterprises and Foxconn Technologies are suppliers to telecom segment)

SJS | Awards & Achievements



Mr. K. A Joseph won the SPAI FESPA¹ - Lifetime Achievement Award sponsored by Fujifilm Sericol India 2023 in appreciation of the yeoman service rendered in the industry with a visionary leadership and extraordinary achievements





SJS | ESG Framework



Human Capital

- Employee Engagement
- Diversity
- Health & Safety
- Collaboration





- Local Community
- Customer Satisfaction **Product Quality**
- Training & Development

Risk Management

- · Stakeholder Management
- · Code of Conduct
- Accountability
- **Business Principles**
- · Adaptation of New Technologies

EHS Policy

- · Compliance with Laws
- Prevention of Pollution
- · Monitoring of Environmental & Safety Performance
- Continual Improvement



















Ethical Business

- **Business Ethics**
- **Regulatory Compliance**
- Anti-competitive behaviour
- Economic performance

Sustainable Operations

- Material Management **Energy Management**
- Waste Reduction
- Resource Efficiency







ENVIRONMENTAL

GOVERNANCE



Safeguarding of the environment, including policies to address climate change, biodiversity, and energy and water efficiency.



Social impact, community relations, fair working conditions, labour policies, and supporting equality and diversity.



Ethical and anticorruption practices, compliance, transparency, and commitment to shareholder and voter rights.



SJS | CSR – Serving the Community





Improved lives of thousands of people across 20 villages by providing them hygienic environment to live in through our garbage cleaning initiative (of the 20 villages, added 8 villages during Q2)



Let's Feed the Needy organization provides daily meals to people in need at various places like railway station, bus stand, roads, orphan centers etc and SJS supports this initiative in every manner



- SJS sponsors Mr. Kumar Manikandan, a paralympic athlete to compete on global platforms since past 6 years
- He won a bronze medal at the IFSC Para climbing world championship in Switzerland, August 2023



Children of migrant labour were provided education, books, reading & writing materials free of cost by Kumarappa Institute of Gram Swaraj whom SJS has been supporting since 7 years





SJS | Consolidated P&L Performance (SJS + Exotech)



Organic business performance

Particulars (INR in Mn)	Q2FY24 Reported	Q2FY24 ¹	Q2FY23	YoY%	Q1FY24	QoQ%	H1FY24 ¹	H1FY23	YoY%
Operating Revenue	1,243.3	1,243.3	1,169.4	6.3%	1,172.5	6.0%	2,415.7	2,201.1	9.8%
Adj. EBITDA²	327.7	349.2	333.8	4.6%	313.8	11.3%	663.0	612.0	8.3%
Adj. EBITDA Margin %	26.0%	27.7%	28.0%		26.1%		26.9%	27.2%	
Adj. PAT²	194.6	209.7	199.5	5.1%	180.0	16.5%	389.7	361.6	7.8%
Adj. PAT Margin %	15.7%	16.9%	17.1%		15.4%		16.1%	16.4%	

- Revenue growth was higher than the underlying industry growth
- Consistently maintaining strong EBITDA & PAT margins in organic business
- Adj. PAT impacted on account of lower Other Income which was Rs 23.5 Mn in Q2FY23 and Rs 16.8 Mn in Q2FY24, higher interest cost to the tune of Rs 11.1 Mn for WPI acquisition, as well as higher amortization costs for intangible assets post acquisition to the tune of ~Rs 28.9 Mn

SJS | Consolidated P&L Performance (with WPI)



Particulars	Q2FY24	Q2FY24 ¹	Q2FY23	YoY%	Q1FY24	QoQ%	H1FY24 ¹	H1FY23	YoY%
(INR in Mn)	Reported	Q2112-	Q21123	10170	Q11124	Q 0 Q /0	1121124	111123	10170
Operating Revenue	1631.8	1631.8	1169.4	39.5%	1172.5	39.2%	2804.3	2201.1	27.4%
Adj. EBITDA ²	377.2	398.7	333.8	19.4%	313.8	26.9%	712.5	612.0	16.4%
Adj. EBITDA Margin %	22.9%	24.2%	28.0%		26.1%		25.0%	27.2%	
Adj. PAT ²	193.1	208.1	199.5	4.3%	180.0	15.6%	388.2	361.6	7.3%
Adj. PAT Margin %	11.8%	12.8%	17.1%		15.4%		13.8%	16.4%	

SJS | Q2FY24 Financial Performance (Consolidated¹)



Revenue growth better than industry...



 Revenue at Rs 1,631.8 Mn on account of 51.3% YoY growth in PV and 103.1% YoY growth in consumer business - outperforming the underlying industry

19.4% YoY growth

 Adj. EBITDA² at Rs 398.7 Mn, Adj EBITDA margins of 24.2%; excluding one-time acquisition cost for WPI acquisition

4.3% YoY growth

- Adj. Net Profit² at Rs 208.1 Mn, on a margin of 12.8% impacted on account of higher
 amortization on intangible assets post WPI acquisition, lower other income, higher interest cost due
 to debt taken for WPI acquisition and temporary shift in sales mix at WPI during the quarter
- Overall domestic sales clocked 40.6% YoY growth; on back of 55.4%YoY growth in PV business
 & 136.5% YoY growth in consumer business outperforming the underlying industry

Q2 WPI margins impacted on account of model changeover at key customer leading to lower component sales and a temporary skew in sales mix.

Tooling sales (lower margins) was significant part of WPI's Q2 revenue

SJS | H1FY24 Financial Performance (Consolidated¹)



Picking up pace...

27.4%YoY growth

• Revenue at Rs 2,804.3 Mn, primarily grew on account of WPI acquisition

16.4% YoY growth Adj. EBITDA² at Rs 712.5 Mn, Adj. EBITDA margins of 25.0%, excluding one-time acquisition cost for WPI acquisition

7.3% YoY growth

 Adj. PAT² at Rs 388.2 Mn, with a margin of 13.8%, impacted on account of higher amortization on intangible assets of WPI, lower other income, higher interest cost due to debt taken for WPI acquisition and temporary shift in sales mix at WPI during the quarter

Overall domestic sales clocked 25.4% YoY growth; on back of 51.1% YoY growth in PV & 50.2%
 YoY growth in consumer business - outperforming the underlying industry

SJS | Consolidated Balance Sheet Performance





• Cash & Bank balance of ~Rs 238.5 Mn as on 30th Sep 2023

Net debt as on 30th Sep'23 is Rs 599.4 Mn.





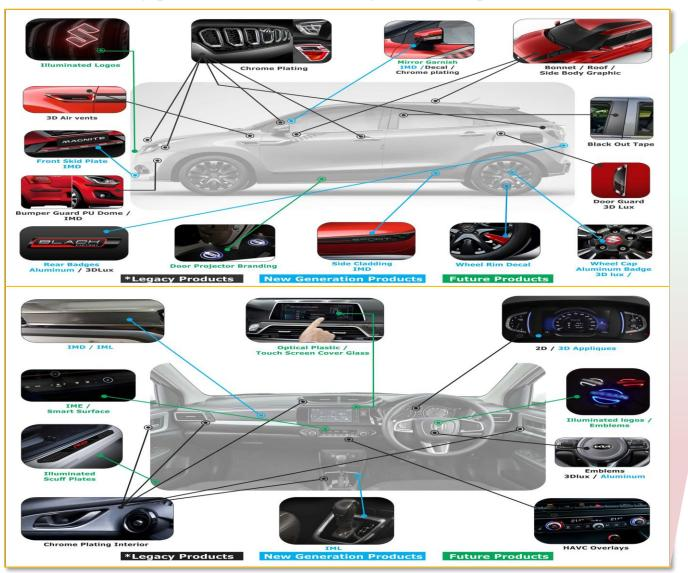
Return ratios: ROE at 13.7% and ROCE at 17.9%, impacted on account of investments for WPI acquisition

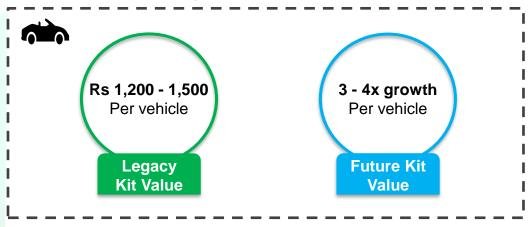
Future Growth Outlook

SJS | Development & Delivery of New Product Pipeline Remains at the Core of SJS (1/2)



Driven by premiumization, new age aesthetic products to drive realization increase across categories





SJS' New Age Products (PV: Select Examples)

Wheel Cap/Aluminium Badges







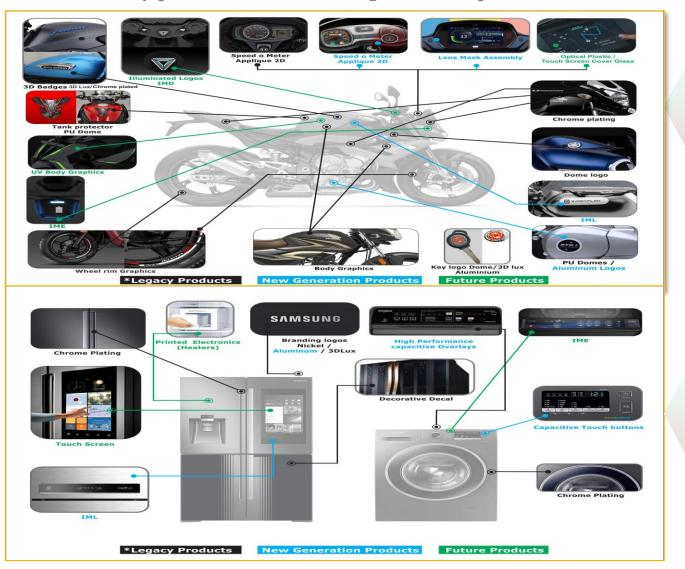
Optical Plastic/ Touch Screen

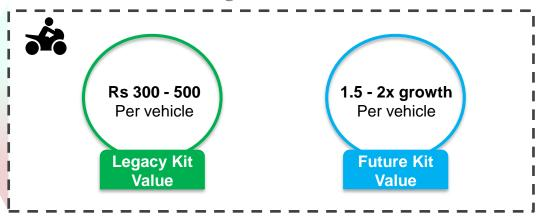
✓ Exotech & WPI acquisitions have added chrome parts & IMD/IML/IMF parts - key ingredients in the design of modern PV's

SJS | Development & Delivery of New Product Pipeline Remains at the Core of SJS (2/2)

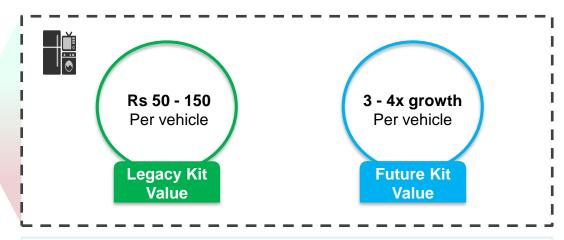


Driven by premiumization, new age aesthetic products to drive to realization increase across categories





SJS' New Age Products (2W: Select Examples): Optical plastics/touch screens, aluminium logos, illuminated logos (WPI)



SJS' New Age Products (CD: Select Examples): Optical plastics/touch screens, IMD/IML overlays, printed electronics (WPI)

SJS | Organic growth expected at ~20-25% CAGR, with best-in-class margins



Strategy for organic growth over FY24-26



Exports: Increasing global presence

- Penetrate deeper in existing geographies and enter new geographies
- Strong focus on expanding presence in ASEAN
- Strengthening our sales force in Turkey, Brazil, Argentina and Columbia and exploring similar opportunities in other countries



Products: Focus on development of new technologies & advanced products

- Intend to develop and introduce Illuminated logos, In Moulded Electronic (IME) parts and other new gen technologies
- Continue to build capabilities to innovate & develop new products & increase application of products across industries



Key Customers : Growing mega accounts

- Building mega accounts with existing customers by expanding the array of products
- · Increase customer base by marketing existing products to new customers and explore cross selling opportunities between SJS and Exotech

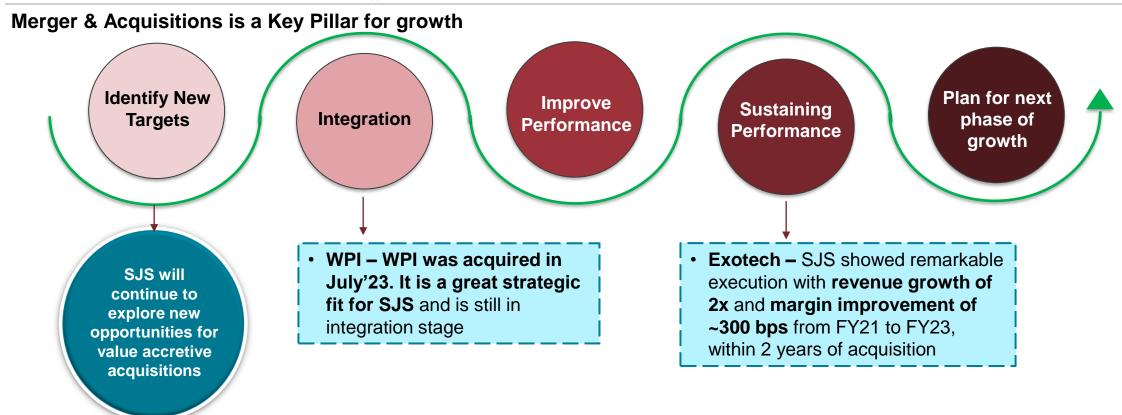


Chrome Plating: Increase chrome plating capacity through debottlenecking and partnerships

- Increasing capacity at the existing plant through debottlenecking and partnering with external chrome plating manufacturers
- Greenfield chrome plating expansion plan to be finalized in CY24 after assessing synergies with neighbouring WPI plant

SJS | Inorganic Growth Expected to Boost Organic Growth Trajectory





Build capability in adjacent / new aesthetic product categories

Identified key product categories to enter / expand presence which include:

- IMD / IML
- IME (In-Mould Electronics)
- Plastic injection moulding

Expand presence in consumer related industries

Enter new segments and expand presence in other consumer related industries targeting

- Appliance manufacturers
- Consumer electricals

Enter new geographies / OEMs for chrome plating

- Expand presence in chrome plating (largest segment) and increase cross selling opportunities
- Overcome logistics cost as bulky parts
- Provides direct entry into OEMs to support \(\int_{\text{\tin}\exiting{\text{\tin}\text{\text{\text{\text{\text{\text{\text{\text{\text{\text{\text{\text{\texi}\text{\text{\text{\text{\texi}\text{\text{\tex{\texi}\text{\texi}\texit{\text{\texicl{\text{\texit{\texi{\texi\tiexi{\texi{\texi{\texi{\texi{\texi{\texi{\texi{\texi{\texi{\tex cross selling opportunities



SJS | FY24 Outlook



- SJS will continue to outperform the industry with gradual recovery in exports and domestic 2W markets
- SJS expects near 45% YoY revenue growth on account of expected recovery in 2W, PV, Consumer Durables and Exports
 - Premiumisation + New Customer Wins + Exports + WPI Acquisition = Higher than industry sales growth for SJS
- High visibility: Current order book to be executed in FY24 is over 90% of FY24 forecasted revenue
- SJS expects WPI acquisition to be EPS accretive. WPI technology significantly increases TAM for SJS
- Robust margin profile of businesses to drive PAT growth of ~30% YoY for FY24 (excluding higher amortization cost on intangible assets and one time acquisition costs) as we balance higher growth with margins

H1FY24 Performa	YoY Growth %			
Revenue	2,804.3	27.4%		
Adj. EBITDA ²	712.5	16.4%		
Adj. EBITDA margin	25.0%			
Adj. PAT ²	388.2	7.3%		
Adj. PAT Margin	13.8%			

- Continue to maintain EBITDA margins
- Cash and equivalents stands at Rs 238.5 Mn and net debt at Rs 599.4 Mn as on 30th Sep'23

SJS Enterprises Limited



Q2FY24 Earnings Call Invite

SJS Enterprises Limited (BSE: 543387) announced its results for the quarter ended June 30, 2023, on July 26th, 2023. Following the announcement, the management team will host a conference call for investors and analysts on November 8th, 2023, at 10:30 AM IST. The call will commence with a brief discussion on the previous quarter's performance followed by an interactive question and answer session. Call details are below:

Date	8 th November, 2023				
Time	10:30 AM IST 01:00 PM HK/SG 05:00 AM UK (London) 01:00 AM EST USA				
Duration	60 minutes				
Universal Dial in	+91 22 6280 1366 +91 22 7115 8267				
International Toll Free	HK: 800 964 448 SG: 800 101 2045 UK: 0 808 101 1573 USA: 1 866 746 2133				
Diamond Pass Link	Diamond Pass Link:				


Note: Please dial in at least 10 minutes prior to the schedule to ensure that you are connected in time. Audio and transcript will be available with in ten working days after the call on Investors page of company website (www.sjsindia.com).

For further information, please contact: Devanshi Dhruva | devanshi@sjsindia.com

THANK YOU

IR Contact

Ms. Devanshi Dhruva | Head - Investor Relations devanshi@sjsindia.com



SJS | Longstanding history of design backed manufacturing excellence



Evolution into a leading design and aesthetics focused business



2015-17

Entry into **new** product lines -IMD parts, aluminum & electro formed badges

2018

New

manufacturing facility commissioned with 225,000 sq.ft. area and significant capacity boost

2021

2019-20

technologically

Introduced premium /

advanced products (formed dials, Optical

plastics, lens mask

expanded PV customer

base with new product

assemblies) and

range

Acquisition completed to further complement product suite with addition of chrome products

Exotech Plastics

2023

Walter Pack India Acquired 90.1% stake in WPI. Focused on IMF, IML, IMD and IME technologies for automotive and appliance sectors

1987

SJS founded by three entrepreneurs 2006

Joint Venture with Serigraph, a US based commercial printing player



2010-14

New product

addition in

premium segment - 3D

Lux etc.

2015

Everstone Capital

acquired a majority

stake; exit by

Serigraph





SJS | Diverse Product Portfolio...(1/3)



Decals & Body Graphics









3D Appliques & Dials









2D Appliques & Dials









Overlays









SJS | Diverse Product Portfolio...(2/3)



Aluminium Badges











Domes



3D Lux Badges





















SJS | Diverse Product Portfolio...(3/3)



Lens Mask Assembly



Optical Plastics









Chrome plated parts (Exotech)

















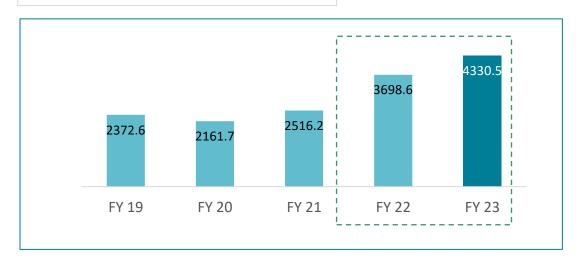
IMLs / IMDs (SJS & Walter Pack India)



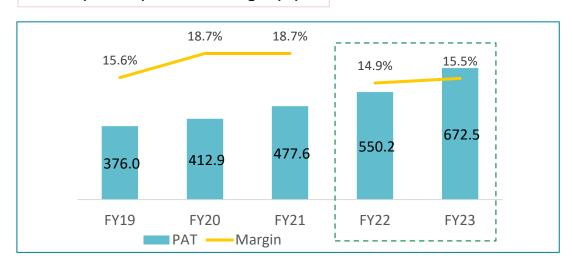
SJS | Superior financial metrics and resilient business model



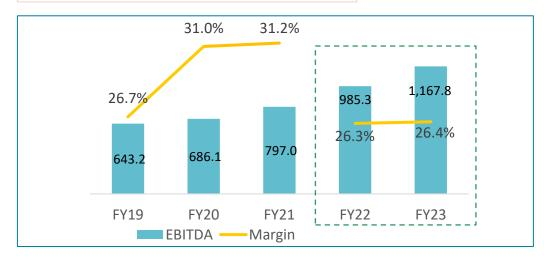
Revenue from Operation (INR Mn)



PAT (INR Mn) and PAT Margin (%)



EBITDA (INR Mn) and EBITDA Margin (%)



ROCE (%)



SJS | Experienced & Qualified Board Team





K A Joseph Managing Director – Promoter & Co-founder

- Over 34 years of experience in aesthetics printing business
- ❖ Leads the manufacturing operations for SJS and has spearheaded technological and product innovation over the years
- ❖ Also, a Director on the board of Exotech



Ramesh Chandra Jain Non-Exec Chairman & Independent Director

- ❖ Worked for 25 years in Eicher & retired as group vice chairman
- Received the Society of British Aerospace Companies Prize in Aircraft Production ,1972-73 from the Cranfield University



Sanjay Thapar Executive Director and CEO

- Over 30 years of experience in the auto industry
- Previously Group Chief Strategy Officer with Ashok Minda Group; MD of Minda Valeo Security Systems



Kevin K. Joseph Executive Director

- ❖ Holds a bachelor's degree in mechanical engineering
- ❖ Previously worked with Tata Elxsi Limited as a senior design engineer



Matthias Frenzel Non-Executive & Independent Director

❖ Previously worked with Visteon Electronics Germany GmbH, S-Y Systems Technologies Europe GmbH and Johnson Controls **GmbH**



Veni Thapar Non-Executive Independent Director

- ❖ Presently a partner of V K Thapar & Company, Chartered Accountants
- ❖ Was on the board of Bank of India as a part-time, non-official director under the CA (1) category

SJS | Experienced Professional Management Team





MAHENDRA NAREDI Chief Finance Officer. SJS

- 20+ years of experience in financial management, key accounting & financial analysis, FP&A, fundraising, M&As, legal & compliances and strategy
- Previously worked in Minda Corporation, GE and Wipro
- Bachelor's degree in Law & Commerce from Rajasthan University. Chartered Accountant and Company Secretary from ICAI and ICSI



SADASHIVA BALIGAR Chief Operation Officer, SJS

- 25+ years of experience in operations roles across the automotive industry
- Previously with Motherson worked Automotive Technologies, Toyota Kirloskar Auto Parts & Automotive manufacturers SDN BHD (Malaysia)
- Holds a bachelor's degree in mechanical engineering from the University of Mysore



R. RAJU Chief Marketing Officer, SJS

- 23+ years of experience in the field of marketing
- Previously worked with ITW India, ITW Signode India, etc.
- · Holds a diploma in mechanical engineering from the Thiagarajar Polytechnic, Salem, and a post graduate diploma in marketing management and a masters degree in business administration



ROY MATHEW Executive Director, Walter Pack India

- Founder Walter Pack India in 2006 in collaboration with Walter Pack Spain; Extensive experience in various plastic technologies like IMF, IMD, Injection moulding, lighting etc.
- · Prior to founding WPI, Roy worked with firms including Lumax Industries Ltd. & Tek electromechanicals Pvt. Ltd.
- Holds an engineering degree in plastic tools engineering